

115V_{AC} ICAO Low-intensity, Type A Obstruction Light

CEL-10-115-F LED Aircraft Warning Light (1st Generation)

Key features

- Extremely reliable long lifetime
- Very low power consumption
- 115V_{AC} nominal supply voltage
- Steady burning red light, intensity> 10cd
- Stabilised light output
- Lightweight and small low wind load factor
- Easy to install - Absolutely no RF-radiations

Benefits

- Long maintenance intervals
- Low energy cost
- Supply power voltage variations do not affect light output
- Very low total lifetime costs
- Low wind load
- Two-stage over-voltage protection
- Easy to chain
- Comes with five (5) year warranty

Specifications met

- ICAO International Standards and Recommended Practices: Aerodromes - Annex 14 Volume 1, 5th Edition, July 2009, Chapter 6: Low-intensity, Type A Fixed Obstacle Light

Optical characteristics

- Intensity better than 10cd
- Colour aviation red
- Horizontal radiation pattern 360°
- Vertical radiation pattern 50°
- LED supply current stabilised by constant current generator
- Light output degradation less than 30% after 100,000hrs of operation

Electrical characteristics

- LEDs in separate groups
- Nominal operating voltage $115\,V_{AC}$
- Power consumption less than 9VA
- Operating voltage range 110 to $130\,V_{AC}$

Mechanical characteristics

- Yellow painted aluminium body
- Colourless (clear) glass cover
- Terminal box for 1,5 6mm² wires
- Weather protection to IP65
- Operating temperature range -55°C ... +55°C
- Height 235mm, diameter 120mm, weight 1,1kg
- Wind load with CEL-MS-60 mounting kit@ 200km/h less than 40N

Order Code: CEL-10-115-F

Page 1 of 2



CEL-10-115-F



T: +44 (0)20 8540 1034 F: +44 (0)20 8543 3058 E: info@contarnex.com

Contarnex Europe Limited 252 Martin Way, Morden, Surrey SM4 4AW United Kingdom



Technical information in this document is subject to change without notice. Copyright© CEL2012 May 2015

www.contarnex.com

115V_{AC} ICAO Low-intensity, Type A Obstruction Light

CEL-10-115-F LED Aircraft Warning Light (1st Generation)

CEL-10-115-F is an obstacle light utilizing LED technology. The cabling and installation principles are similar to those of conventional obstacle lights, the only exception being the correct polarity required by DC feed.

The recommended polarity is:

Blue

Black +

All connection alternatives can be protected with a 6A or 10A fuse or with a circuit breaker (C curve).

Technical specifications

- Operating voltage: 115V_{AC}
- Power consumption: < 9VA, <6W
- Current consumption:< 100mA
- Two-stage overvoltage protection
- Weather protection: IP65
- Operating temperature range: -55 ... +55°C
- Height: 235mm
- Diameter: 120mm
- Glass cover thickness: 5mm
- Terminal box: yellow powder painted die cast Aluminium
- Weight: 1.1kg

Installation specifications

- Cable gland: PG 16

- Cable diameter: 8 ... 14mm
- Wire diameter: max. 6mm²
- Recommended cable: 4x1 .5+1.5 or 2x1 .5+1.5mm²
- Fixing hole distance: 100mm
- Fixing screw diameter: max. 5mm
- Fixing base thickness: 5mm

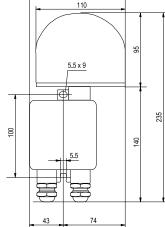
Mounting sets

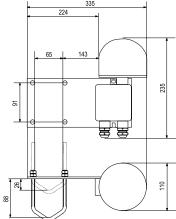
- CEL-MS-60: Mounting onto Ø 30 ... 60mm pipes
- CEL-MS-100: Mounting onto Ø 60 ... 100mm pipes
- U-bolts and hex nuts M8: acid-proof steel
- Mounting plate: black anodised aluminium

Options

- MS-60 Mounting kit
- MS-100 Mounting kit





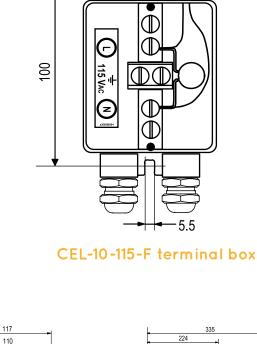


CEL-10-115-F dimensions

CEL-MS-60 Mounting

T: +44 (0)20 8540 1034 F: +44 (0)20 8543 3058 E: info@contarnex.com www.contarnex.com





5.5 x 9

Contarnex Europe Limited. 252 Martin Way, Morden, Surrey SM4 4AW United Kingdom